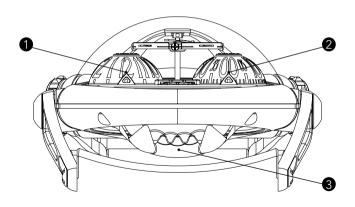


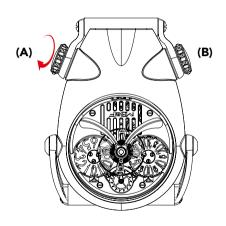
OPERATING INSTRUCTIONS POWER RESERVE

OPERATING INSTRUCTIONS TIME SETTING

FUNCTIONS	ı
OPERATING INSTRUCTIONS WINDING	I



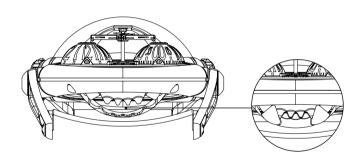
- 1 Hours
- 2 Minutes
- 3 Power reserve indicator



OPERATING INSTRUCTIONS - WINDING

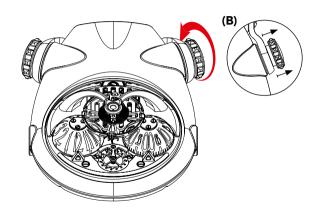
Your watch is equipped with a manual winding movement.

If it has stopped, wind the movement by turning the crown **(A) clockwise** till the maximum power reserve capacity.



OPERATING INSTRUCTIONS - POWER RESERVE

When the jaw is completely open the capacity is full and when the jaw is closed the capacity is empty.



OPERATING INSTRUCTIONS - TIME SETTING

Pull the crown (B) in position "out" and rotate to set the time.

Push the crown back against the case when finished.

